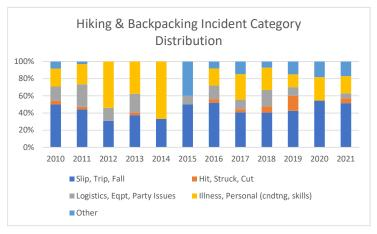
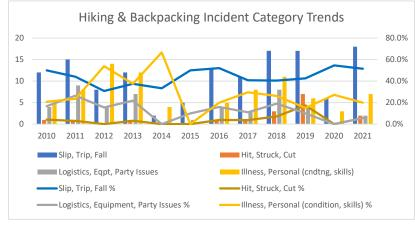
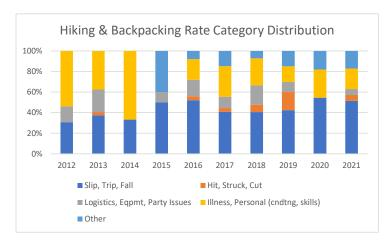
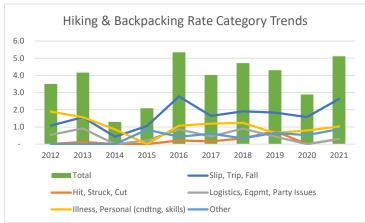
	2010	2011	2012	2013	2014	2015	2016	2017	2018	2019	2020	2021
Slip, Trip, Fall	12	15	8	12	2	5	13	11	17	17	6	18
Hit, Struck, Cut	1	1		1			1	1	3	7		2
Logistics, Eqpt, Party Issues	4	9	4	7		1	4	3	8	4		2
Illness, Personal (cndtng, skills)	5	8	14	12	4		5	8	11	6	3	7
Other	2	1				4	2	4	3	6	2	6
Total	24	34	26	32	6	10	25	27	42	40	11	35
Slip, Trip, Fall %	50.0%	44.1%	30.8%	37.5%	33.3%	50.0%	52.0%	40.7%	40.5%	42.5%	54.5%	51.4%
Hit, Struck, Cut %	4.2%	2.9%	0.0%	3.1%	0.0%	0.0%	4.0%	3.7%	7.1%	17.5%	0.0%	5.7%
Logistics, Equipment, Party Issues %	16.7%	26.5%	15.4%	21.9%	0.0%	10.0%	16.0%	11.1%	19.0%	10.0%	0.0%	5.7%
Illness, Personal (condition, skills) %	20.8%	23.5%	53.8%	37.5%	66.7%	0.0%	20.0%	29.6%	26.2%	15.0%	27.3%	20.0%



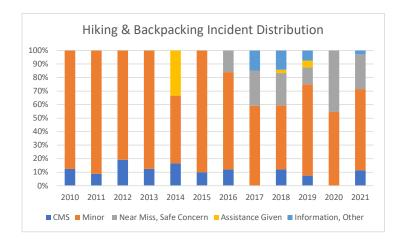


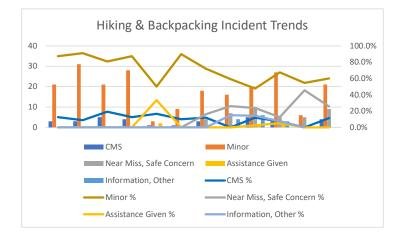
	2012	2013	2014	2015	2016	2017	2018	2019	2020	2021
Slip, Trip, Fall	1.1	1.6	0.4	1.0	2.8	1.6	1.9	1.8	1.6	2.6
Hit, Struck, Cut	-	0.1	-	-	0.2	0.1	0.3	0.8	-	0.3
Logistics, Eqpmt, Party Issues	0.5	0.9	-	0.2	0.9	0.4	0.9	0.4	-	0.3
Illness, Personal (cndtng, skills)	1.9	1.6	0.9	-	1.1	1.2	1.2	0.6	0.8	1.0
Other	-	-	-	0.8	0.4	0.6	0.3	0.6	0.5	0.9
Total	3.5	4.2	1.3	2.1	5.3	4.0	4.7	4.3	2.9	5.1





	2010	2011	2012	2013	2014	2015	2016	2017	2018	2019	2020	2021
CMS	3	3	5	4	1	1	3	0	5	3	0	4
Minor	21	31	21	28	3	9	18	16	20	27	6	21
Near Miss, Safe Concern	0	0	0	0	0	0	4	7	10	5	5	9
Assistance Given	0	0	0	0	2	0	0	0	1	2	0	0
Information, Other	0	0	0	0	0	0	0	4	6	3	0	1
Total	24	34	26	32	6	10	25	27	42	40	11	35
CMS %	12.5%	8.8%	19.2%	12.5%	16.7%	10.0%	12.0%	0.0%	11.9%	7.5%	0.0%	11.4%
Minor %	87.5%	91.2%	80.8%	87.5%	50.0%	90.0%	72.0%	59.3%	47.6%	67.5%	54.5%	60.0%
Near Miss, Safe Concern %	0.0%	0.0%	0.0%	0.0%	0.0%	0.0%	16.0%	25.9%	23.8%	12.5%	45.5%	25.7%
Assistance Given %	0.0%	0.0%	0.0%	0.0%	33.3%	0.0%	0.0%	0.0%	2.4%	5.0%	0.0%	0.0%
Information, Other %	0.0%	0.0%	0.0%	0.0%	0.0%	0.0%	0.0%	14.8%	14.3%	7.5%	0.0%	2.9%
Total												





	2012	2013	2014	2015	2016	2017	2018	2019	2020	2021
CMS	0.7	0.5	0.2	0.2	0.6	-	0.6	0.3	-	0.6
Minor	2.8	3.6	0.6	1.9	3.8	2.4	2.2	2.9	1.6	3.1
Near Miss, Safe Concern	-	-	-	-	0.9	1.0	1.1	0.5	1.3	1.3
Assistance Given	-	-	0.4	-	-	-	0.1	0.2	-	-
Information, Other	-	-	-	-	-	0.6	0.7	0.3	-	0.1
Total	3.5	4.2	1.3	2.1	5.3	4.0	4.7	4.3	2.9	5.1

